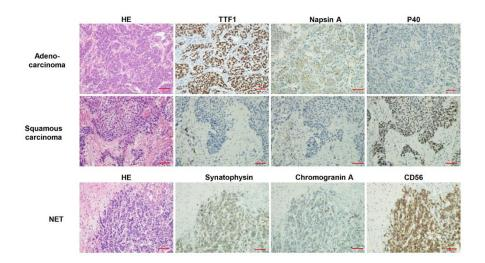
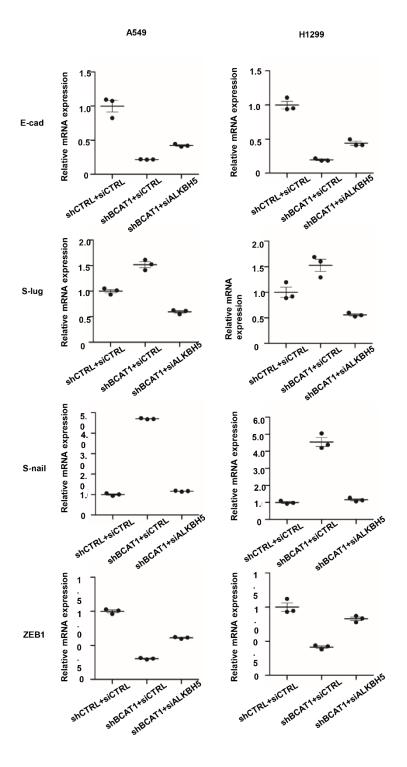


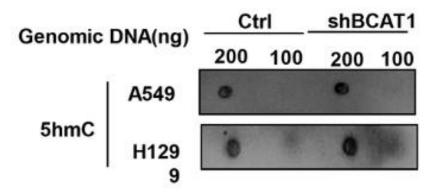
**Supplementary Figure 1S.** The metabolism profile indicated the decreasing of metabolites in NSCLC brain metastasis patients' blood serum after CyberKnife Stereotactic Radiotherapy. Significance was assessed with paired t-tests. \*P<0.05. \*\*P<0.01, \*\*\* P<0.001.



**Supplementary Figure 2S.** Presentative images of HE and IHC staining to differentiate adenocarcinoma, squamous carcinoma, and neuroendocrine tumor of 144 brain metastasis of lung cancer.



**Supplementary Figure 3S.** The expressions of ZEB1, SNAIL, and SLUG mRNAs after BCAT1 and ALKBH5 knockdown in NSCLC cells.



**Supplementary Figure 4S**. After BCAT1 knockdown, DNA demethylation of NSCLC cells showed no changes.